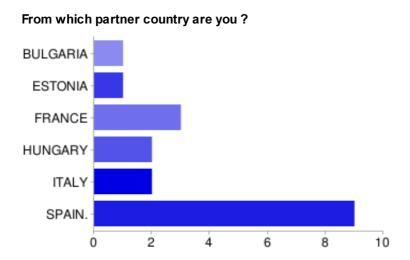
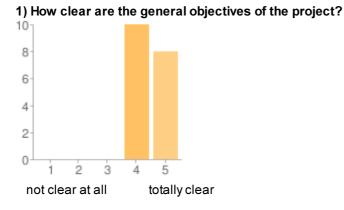
# 18<sub>responses</sub>

# Summary See complete responses



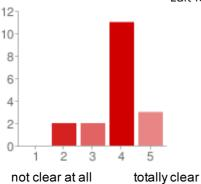
BULGARIA	1	6%
ESTONIA	1	6%
FRANCE	3	17%
HUNGARY	2	11%
ITALY	2	11%
SPAIN.	9	50%

# **General Objectives**



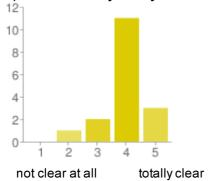
1 -not clear at all	0	0%
2	0	0%
3	0	0%
4	10	56%
5 -totally clear	8	44%

2) How clear are you on the relevancy of your work / tasks for these objectives?



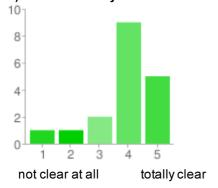
1 -not clear at all	0	0%
2	2	11%
3	2	11%
4	11	61%
5 -totally clear	3	17%

# 3) How clear are you on your role / responsibilities in the project?



1 -not clear at all	0	0%
2	1	6%
3	2	11%
4	11	61%
5 -totally clear	3	17%

# 4) How clear are you on the role / responsibilities of other project partners?



1 -not clear at all	1	6%
2	1	6%
3	2	11%
4	9	50%
5 -totally clear	5	28%

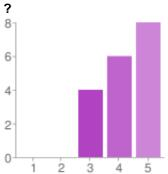
### Comments and suggestions (general objectives)

No bajar el entusiasmo. Convencer. Jovialidad. Sinceridad y

tolerancia. the original workplan detailed the targets, worksplans, etc. cleraly

# **Work Objectives**

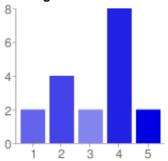
# 5) Seeing the project as a whole, how integrated do you feel in the performance of the project



1 -not integrated at all	0	0%
2	0	0%
3	4	22%
4	6	33%
5 -totally integrated	8	44%

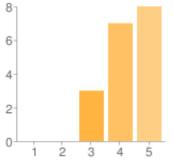
not integrated at alltotally integrated

# 6) How different is now your view on the project as a whole in respect to how your originally envisaged it?

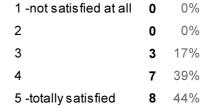


not different at all totally different

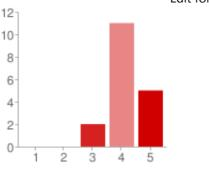
1 -not different at all	2	11%
2	4	22%
3	2	11%
4	8	44%
5 -totally different	2	11%



not satisfied at alltotally satisfied



8) How appropriate are the tasks you performed until now to reach the objectives  $\boldsymbol{?}$ 



1 -not appropriate at all	0	0%
2	0	0%
3	2	11%
4	11	61%
5 -totally appropriate	5	28%

not appropriate at alltotally appropriate

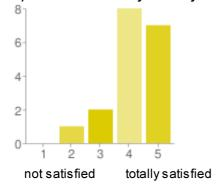
# Comments and suggestions (work objectives)

The impossibilty to comment false grtaphics with the students

questionnaire we are working in other projects (Leonardo, Grundtvig multilateral), the analyis of questionnaires are same with the "bigge" ...

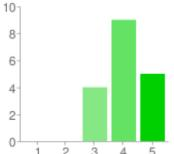
# **Work Satisfaction**

# 9) How satisfied are you with your tasks and work?



1 -not satisfied	0	0%
2	1	6%
3	2	11%
4	8	44%
5 -totally satisfied	7	39%

# 10) How adequate are the task distribution defined for the project?



not adequate at a	Iltotally ac	lequate
-------------------	--------------	---------

1 -not adequate at all	0	0%
2	0	0%
3	4	22%
4	9	50%
5 -totally adequate	5	28%

### Comments and suggestions (work satisfaction)

Genera entusdiasmo y en parte jovialidad

# **Work Efficiency**

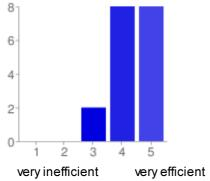


very inefficient

1 -very inefficient	0	0%
2	0	0%
3	1	6%
4	9	50%
5 -very efficient	8	44%

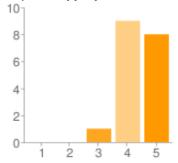
# 12) How efficient was the cooperation among partners?

very efficient



1 -very inefficient	0	0%
2	0	0%
3	2	11%
4	8	44%
5 -verv efficient	8	44%

# 13) How appropriate was the scheduled time to fulfill my tasks properly?



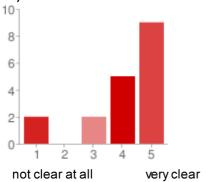
1 -not appropriate at all	0	0%
2	0	0%
3	1	6%
4	9	50%
5 -very appropriate	8	44%

### Comments and suggestions (work efficiency)

we are small company, we have other possibility and network as the university or big training company. I think the result ready in time.

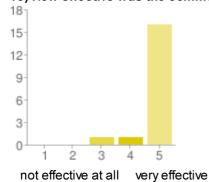
# **Quality of communication**

#### 14) How clear was the communication among the members of the partnership?



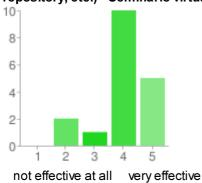
1 -not clear at all	2	11%
2	0	0%
3	2	11%
4	5	28%
5 -very clear	9	50%

### 15) How effective was the communication with the project coordinator?

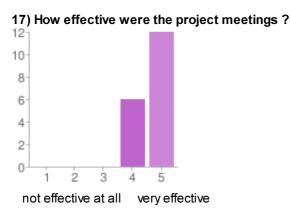


1 -not effective at all	0	0%
2	0	0%
3	1	6%
4	1	6%
5 -very effective	16	89%

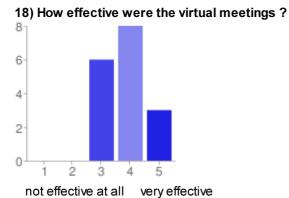
# 16) How effective were the communication tools ? • Campus virtual (forum, documents repository, etc.) • Seminario virtual • Skype • Website • mailing list



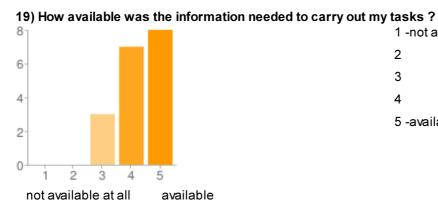
.9	1 -not effective at all	0	0%
	2	2	11%
	3	1	6%
	4	10	56%
	5 -very effective	5	28%



1 -not effective at all	0	0%
2	0	0%
3	0	0%
4	6	33%
5 -very effective	12	67%

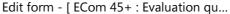


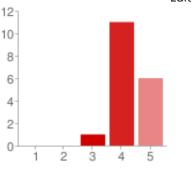
1 -not effective at all	0	0%
2	0	0%
3	6	33%
4	8	44%
5 -very effective	3	17%



1 -not available at all 0 0% 2 0 0% 3 3 17% 4 7 39% 5 -available 8 44%

20) How appropriate was the discussion about the status of the project (problems, Delays, changes, organization)?





1 -not appropriate at all	0	0%
2	0	0%
3	1	6%
4	11	61%
5 -appropriate	6	33%

not appropriate at all appropriate

### Comments and suggestions (quality of communication)

Adecuada, muy preparada y convincente

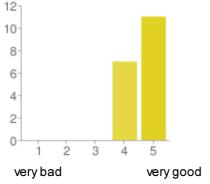
I just participated to a work mmetin but

didn't use virutal meeting till today technical problem. Skype and ...

The virtual campus was good idea, but some partner had

# **Performance Improvement**

## How well do you think the project is working until now?



1 -	very bad	0	0%
2		0	0%
3		0	0%
4		7	39%
5 -	very good	11	61%

### **Comments and suggestions (Performance improvement)**

Es necesario mas compromiso por parte de las base We must take into account that this current project is relatively small one. The topic is very interesting, so we should be more active in looking fo ...

### Number of daily responses

